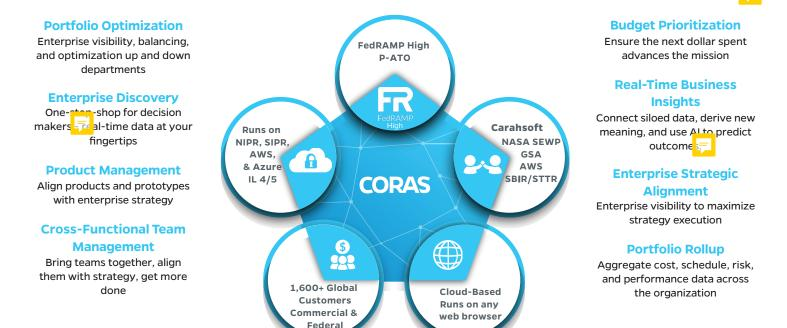


www.coras.com

CORAS IL4/5 enterprise decision management system is trusted and proven we position Navy PEOs and PMs to make precise, confident decisions with tailored data workflows and AI.



Connect all your Portfolio, Program, and Project data for the decisions you need to make to inform and define adiness, agendas, budgets, and investment

CORAS provides a commercial off-the-shelf (COTS) Enterprise Decision Management Platform (EDMF v rapid no/low-code digital transformatic roviding leaders with decision support tools across applications in ducing the mean time to decisions in real mean d adjustable to the unique mission of each DoD customer. We connect process management, work management, and business intelligence in a 360-degree view of the program office with live interactive data, AI predictions, and similarity analysis.

CORAS aggregates and orchestrates different types of data from multiple sources into centralized advanced UI visualizations, bringing data to customers to ask 'what-if/trade-off' questions and see the results in rea image. We deliver insights from spreadsheet data, as well as untapped information from unstructured sources using AI and NLP to find correlations, relationships, and outliers. CORAS maps project plans to performance indicators and offers different, self-service configurations and one of a gregotion and works with current systems to create dynamic, collaborative, buildable environments. CO is speaks your data language, and you own your data and AI models.













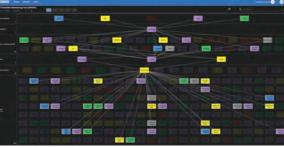
© 2024 CORAS. All rights reserved. This material is provided for informational purposes only. CORAS MAKES NO WARRANTIES, EXPRESSED OR IMPLIED.



Exemplary CORAS U.S. Navy Use-Cases Science and Technology Portfolio Visualization

CORAS' Science and Technology Visualization leverages our unique AI and Net capabilities to help customers see the interconnections across any desired data set. Leaders gain the ability to identify redundancies, relationships, dependencies, and inefficient use of funds and in turn arm them with the necessary data to reallocate funds, make accurate budget cuts, and streamline mission-critical initiatives.

Data Discovery, Transparency



1<mark>50</mark> POM Trades fs

CORAS' platform delivers 'what-if' and snapshot visualization tools in a centralized data repository for users to assess, balanc and report their budget requirement results in rea to CORA predictive AI capabilities compare requirement data across years to optimize funding decisions.


a second													-
Regurements			0		-	1012	10	- 0		10	-	-	-
and the second	-		100	****	100	-		European.				-	-
Street of Street or other		-	-	1.000		-			****	1.00	-		100
	And It Measurery	.80		80		-80	Tata Di Appantina Tata Di Appantina Tata Makadara Tatan phenji Tata Makadara Tatan Marina Marina Marina Marina		64,000	Sum.	State.	-	Divert
	That the Andrews								States.	94.00	-	-	\$4.540
	Conception of the local division of the loca	-	-		-				476.000	-	-	-	ATLANT.
	Supramount subsets	-				100				100			
8	and the second second second	100	100	1		300			4.00,000	-041.2111	\$16.011	dance.	-delation
	- test of the	8.817	-										
-		-	-	-	-	-	And a colorado					-	
and the second second					•	-							
and the local date	1.00						-	August Alle		100	-	100	120
and the owner	Title Th Reductors					-	8	Transition of the local diversion of the loca	10	1	1.	1.14	14
			-	-	-	*	2	Contract Name (State	111	100		111	- 14 (2
	Time Th. Nothernord						0000	Transition Card	10	2	-	1	-
00	Ting To Subarrano			-	-	*	00000	Vice of the second seco	11.10	Dette	a /a a	1111	11.1
8	Tan 1) Adamson Mark 10 Adamson Productions and Agence from these adapts of 2011		- 111	-	- 111		00000	International Agence Stage Training Agence Stage Training Agence Stage Training Agence Stage St	a st st	D-B-cl	a /a (1/1	11 21 11	11 [1 +(+
000	The D. Assesses Intel VI Assesses Productions in and Assesses there in an assesses the The Intel of The Intel Assesses in a the		- 1111		- 111	. 1111	000000	Vice of the second seco	11.10	Dette	a /a 8	1111	11.1
	The PL Measure End Of Measure Production theory Production theory Print of Theory Reserved Internet Theory Reserved		- 1111-		- 1111		00000000	Principal Systems Principal Sys	the second	de place	1 1 1 1 1 1 1	N. D. BARK	14 B B 4 4
00 00	Tract/Heatman Med VD Andream Particular International Applementational Applementations Appleme		- 11114	- 1111.			0000000	Here and Agen Sup Section Sup States Provide Sup States Provide Sup States Sup Sup Sup Sup Sup Sup Sup Sup Sup Sup	all need	the place	· (1 1 1 1 1 1 1 1	Part Indiana	Bet Billete
00 00	The PL Measure End Of Measure Production theory Production theory Print of Theory Reserved Internet Theory Reserved		- 1111-		- 1111		000000000	Principal Systems Principal Sys	the second	be place	1 1 1 1 1 1 1	Part Indiana	1 1 1 1 1 1 1 1 1

Program Requirements Management

Strategic Asset Management

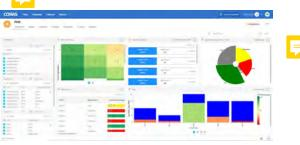
Dramically Visualize the Battle Force Inventory Plan over the next 30 fiscal years via the and Chart. View the data from a 360-degree perspective: Classes, Hulls, Budgets, etc. CORAS' capability also provides strategic asset inventory, tracking projects with visualizations such as Capability Evolution Plans, Sand Charts, and Chiclet Charts. Users can engage in "what-if" scenarios to see impacts made to procurement schedules and gaps across years, adjusting to compare and assess results in real et ne.

Future Fleet Architecture Integration



Program and Portfolio Management

Rollup program and portfolio management data encompassing schedule, budge pend, and resource availability to form a holistic picture for decision paking. With the CORAS platform, resource dership gets a received me corporate view of financials across all their programs and portfolios in real-time.



Project Portfolio Management

Be confident in what is possible. Are you ready to reveal the full value of your data? https://www.coras.com/requestconsult





+1 (703) 79 2381 7918 Jones Branch Drive Suite 800 210 McLean, VA 22102 info@coras.com www.coras.com